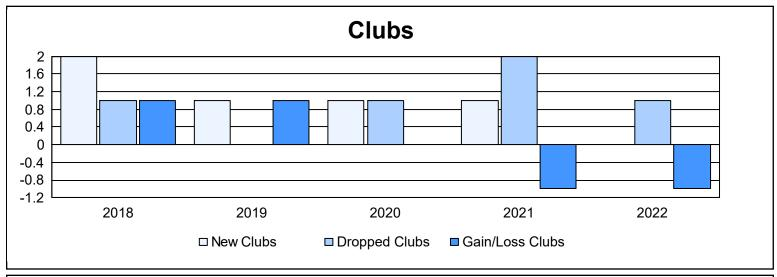
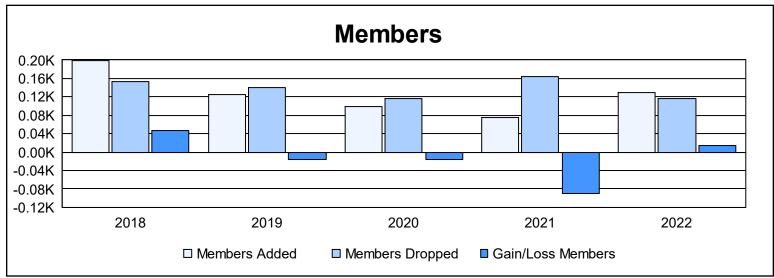
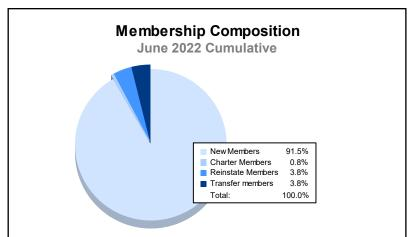
District 20 S

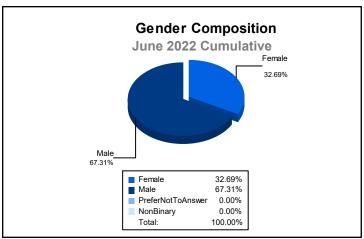
As of June 2022 Cumulative

Year	New Clubs	Dropped Clubs	Gain/ Loss Clubs	New Members	Charter Members	Reinstate Members	Transfer Members	Total Member Added	Total Members Dropped	Gain/ Loss Members
2017-2018	2	1	1	132	56	3	8	199	153	46
2018-2019	1	0	1	98	21	3	2	124	141	-17
2019-2020	1	1	0	63	28	8	1	100	117	-17
2020-2021	1	2	-1	46	22	5	1	74	163	-89
2021-2022	0	1	-1	119	1	5	5	130	116	14
Average	1	1	0	92	26	5	3	125	138	-13









MBR0065 Page 2 of 2 10/11/2022 7:46:51AM